

Staying Home

Keep People Safe From:
Tornadoes, Shooters, Bomb Threats and Earthquakes











Our shelters provide flexibility and features not available from competitors. Our ability to configure the shelters to any size or shape along with unique options such as a tornado proof window and military grade ballistic steel construction (optional) provides you the safest alternatives available. All of our Hide-Away Shelters are certified to provide protection from devastating EF-5 tornadoes. In addition, our standard shelters made from 1/4" steel plate provide protection from handgun and shotgun rounds. This is the ultimate product to provide protection for your family

## For use as:

Tornado/storm shelter Intruder safe room Earthquake protection Safe gun storage Valuables vault/storage room

## **Safety Features:**

- Certified to withstand EF5 tornadoes
- · Above-ground shelter
- Tested at National Wind Institute (NWI)
- Meets FEMA 320/361 and ICC 500
- ATSA listed
- Third party engineering certified
- Made of 1/4" steel
- 1" locking pins and 1" continuous hinge
- 3/4" diameter grade 5 bolts
- Durable powder coat finish
- Ventilation hoods
- · Modular bolt-together design
- Anchors for mounting to concrete slabs
- 5 Year warranty
- \* Hide-Away shelters/safe rooms provide two levels of protection from armed intruders. The standard units (folding and stationary) are made of 1/4" thick steel to provide NIJ Level IIIA protection against hand guns and shotguns, which make up 90% of violent crimes, according to a Bureau of Justice Statistics Special Report. If you want protection from high caliber and armor piercing rounds, you can order the Ballistic Option, which uses military grade steel that is used in combat vehicles to provide NIJ Level III protection up to 7.62 NATO rounds (.308 caliber).



We live in a patio home so we're glad to have our Hide-Away right outside our kitchen door, in the garage. It doesn't take up much room, and I sleep a lot better knowing it's there if we ever need it.

Mary Ann & Roger

## **CUSTOM & DEPLOYABLE CONFIGURATIONS AVAILABLE** Consult Factory



Choose either our patent-pending, space saving, deployable unit that pops out from the wall in as little 3 seconds - or our stationary model that can be configured in a variety of shapes and sizes to fit your needs. All of our Hide-Away Storm Shelter models are certified to provide protection from devastating EF-5 tornadoes. Every shelter is also rated for NIJ Level IIIA ballistic protection (all handgun and shotgun rounds).

#### **CLOSE UP OF COMBO LOCK**





PROTECTION IN PUBLIC SPACES: Churches, Schools, Workplaces, etc.









# **Stationary Units**

- Economical
- Modular design
- Installs in any room
- Can be expanded/modified to accommodate evolving needs
- Variety of shape/configurations to accomodate different space requirements
- · Ease of installation due to bolt-together design
- Entire unit is coated with exterior grade powder coating

## **Corner Units**

- Fits in corner to save space
- Left or right swing door

#### **Options for all units:**

- · Custom paint colors
- Entire unit is coated with exterior grade powder coating
- · Ease of installation due to bolt-together design

# **Under the Bed Units**

- Available in Twin, Queen and King sizes
- Stops all hand gun and shot gun rounds
- Level IIIA protects up to .44 magnum handgun and shot gun rounds
- · Ease of installation due to bolt-together design

- Entire unit is coated with exterior grade powder coating Level III protects up to 7.62 NATO
- (.308 caliber) full metal jacket rounds Provide your loved ones with a safe
- place to go no matter what the cause







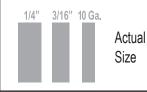
tornado is unlike any other force on Earth. That is why we find it ironic we have been accused of "over-engineering" our shelters. The designs go well above the standards set by FEMA and the National Wind Institute (NWI) because we know the unbridled power of nature is nothing to take lightly.

It's one thing to withstand a two-by-four being shot out of a cannon (NWI test), but some things can't be duplicated in a lab. An EF-5 tornado can pick up cars and toss them like toys, topple brick buildings and turn towering oaks into splintered piles of brush.

We don't want families seeking shelter in anything less than something made of 1/4" steel plate. Please be sure to give proper consideration to the thickness of the steel used. It is not a decision you ever want to second guess.

- · Shelters able to be moved and relocated
- · Only shelter on the market with a window of 1.25" bulletproof polyurethane glass
- · Multiple configurations available
- Expansion options after installation.
- Shelter size can grow as your family grows, has modular add-on options
- Can expand to be made for as many as 160 people
- Most durable shelter on the market

We use 1/4" thick steel on all units whereas others use sheet metal less than half as thick.



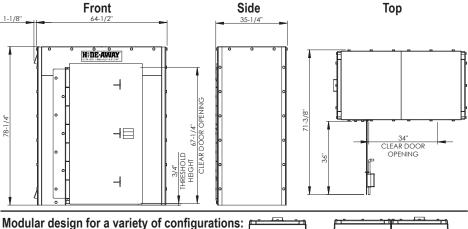


## **4 Standard Sizes**

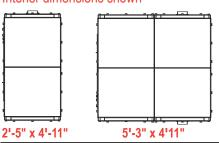
## STATIONARY UNITS

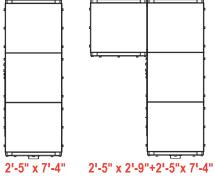
Custom sizes and configurations available. All units height: 78-1/4" Sample shown is 2'-5" x 4'-11" interior dimensions.





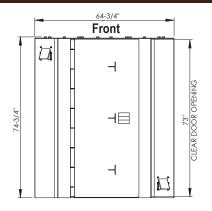







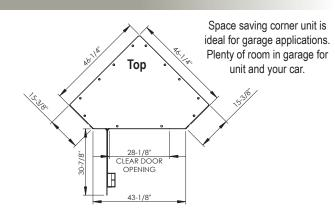
Specifications are subject to change without notice.

# All units height: 74-3/4"



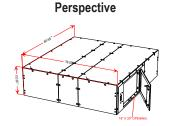
# **CORNER UNITS**

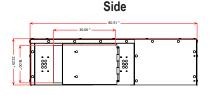


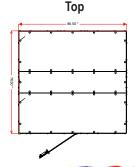


## **Custom Sizes Available**

## UNDER THE BED UNITS









Staying Home Corp. • P.O. Box 37 • Harrisonville, MO 64701 2501 Anaconda Rd, Harrisonville, MO 64701 info@stayinghome.com • www.stayinghome.com • (p) 877-378-4275 • (o) 816-380-2427





